

University of Richmond CIRP Freshman Survey 2014 Results

First-time, Full-time Freshmen

University of Richmond N=264

Private/Nonsectarian 4yr Colleges-very high selectivity N=12,367

Higher Education Research Institute, University of California at Los Angeles

The CIRP Freshman Survey (TFS) collects important information on what your incoming students are like before they experience college. Key sections of the survey examine:

- College admissions decisions
- Financing college
- High school experiences and behaviors
- Knowledge, skills and abilities
- Expectations for college-major and career
- Expectations for college life



Table of Contents

Demographics

Sex and Race/Ethnicity Distance from Home Type of High School

College Admissions Decisions

College Applications Accepted/Attending First Choice Reasons for Attending College Reasons for Attending <u>This</u> College

Financing College

Economic Situation Educational Expenses Ability to Finance Education

High School Experience

Academic Preparation Habits of Mind Construct Pluralistic Orientation Academic Self-Concept Civic Engagement Health and Wellness

Knowledge, Skills and Abilities

Expectations for College-

Major and Career

Expectations for College Life



A Note about CIRP Constructs

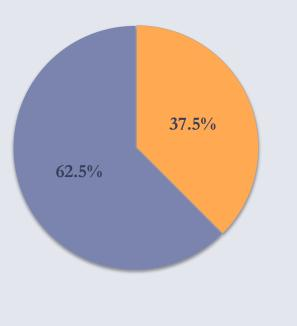
We use the CIRP Constructs throughout this PowerPoint to help summarize important information about your students from the TFS.

Constructs statistically aggregate the results from CIRP questions that tap into key aspects of the college experience. They focus on student traits and institutional practices contributing to students' academic and social development.



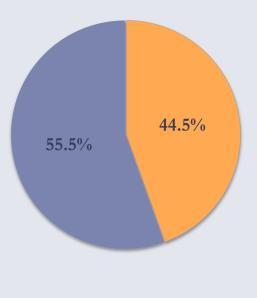
SEX

Your Institution



■ Male ■ Female

Comparison Group



■ Male ■ Female



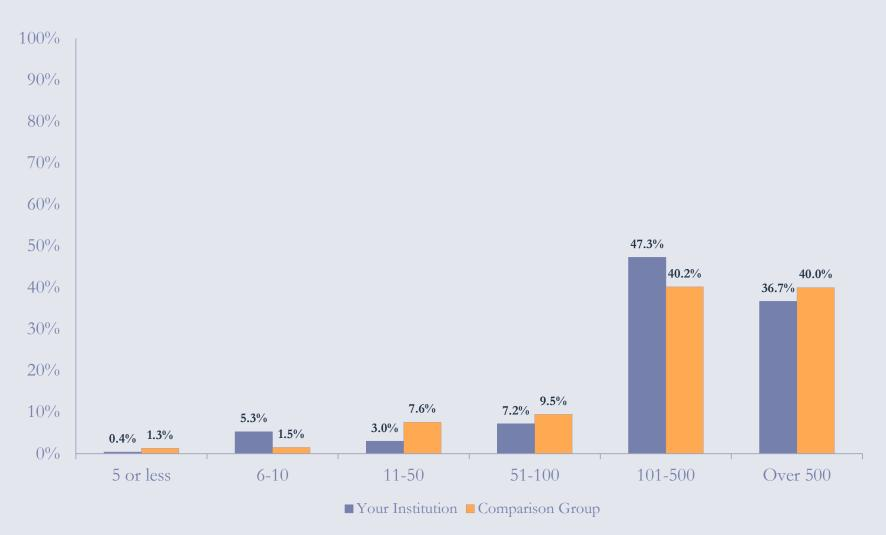
Race/Ethnicity







How many miles is this college from your permanent home?



Return to contents



From what kind of high school did you graduate?



■ Your Institution ■ Comparison Group





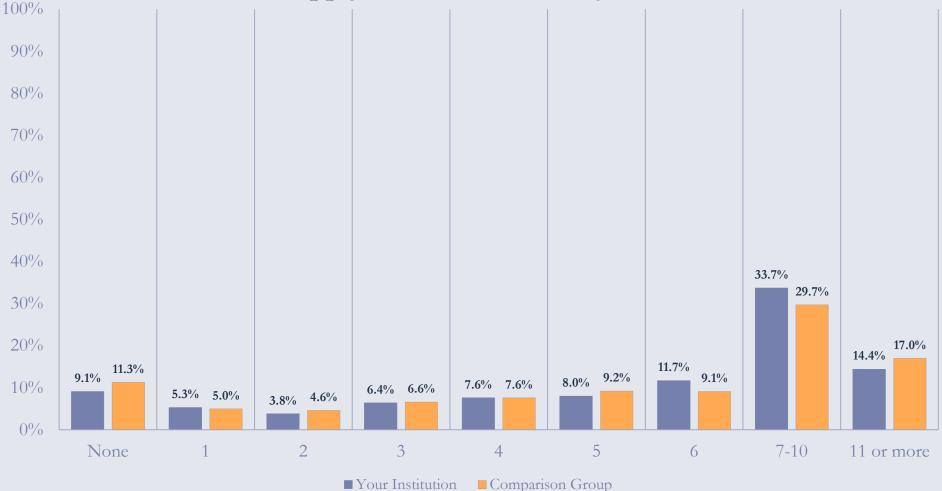
College Admissions Decisions

Many factors impact incoming students' college choice, including the benefits they see in attending college and considerations about which specific college to attend.



College Admissions Decisions

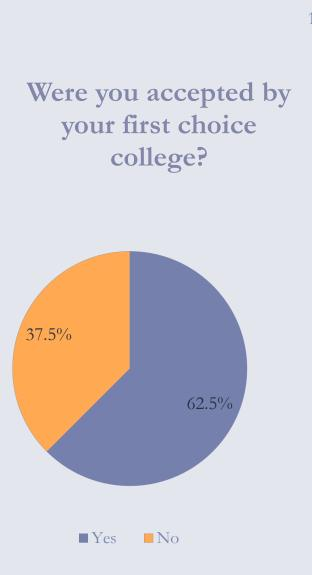
To how many colleges <u>other than this one</u> did you apply for admission this year?

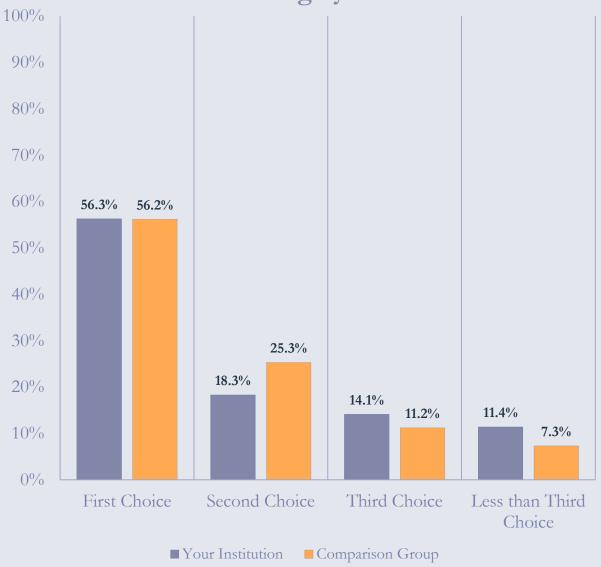




College Acceptance

Is this college your ...

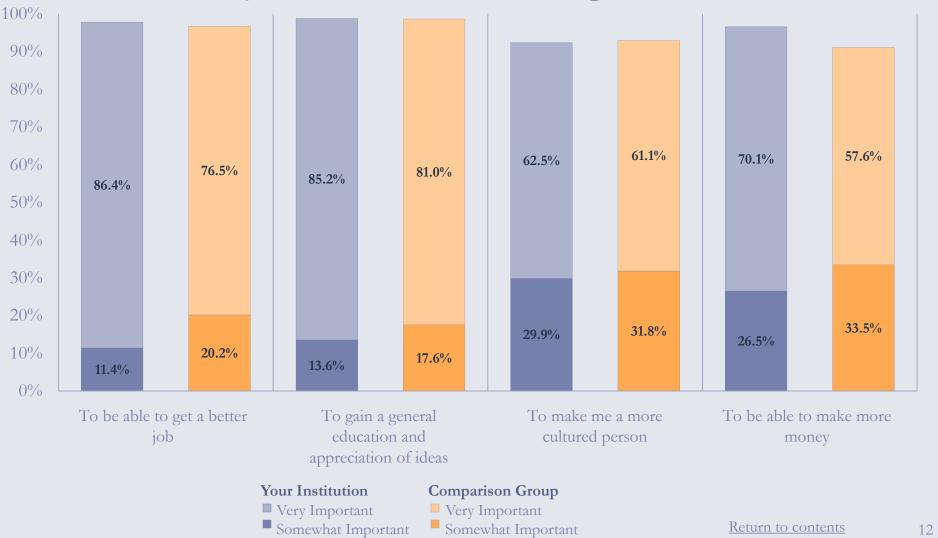




Return to contents



In deciding to *go to college*, how important to you was each of the following reasons?





In deciding to *go to college*, how important to you was each of the following reasons?



Somewhat Important

- Very Important
- Somewhat Important

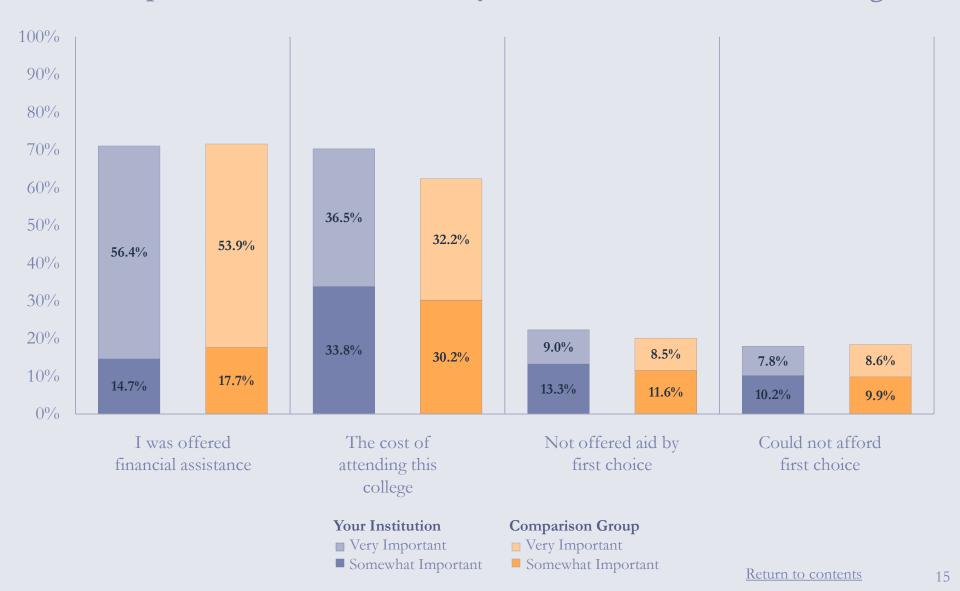
How important was each reason in your decision to attend *this college*?



CIRP

College Choice

How important was each reason in your decision to attend *this college*?





How important was each reason in your decision to attend *this college*?







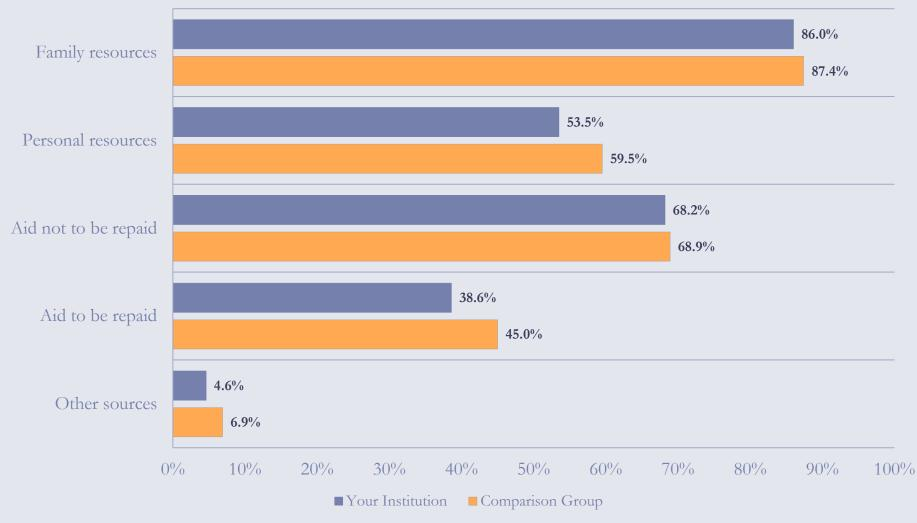
Financing College

Economic factors play an important role in students' decisions about college.



Financing College

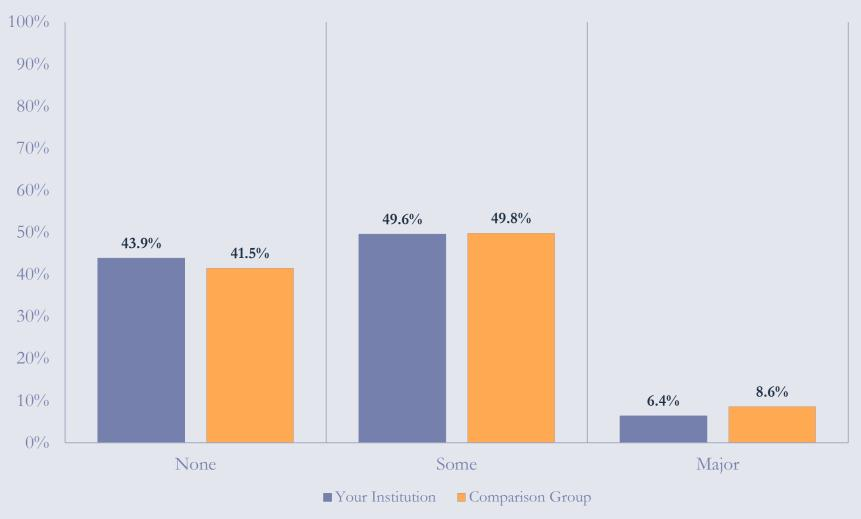
The percentage of students with at least some funds from these various sources.






Financing College

Do you have any concern about your ability to finance your college education?



Return to contents

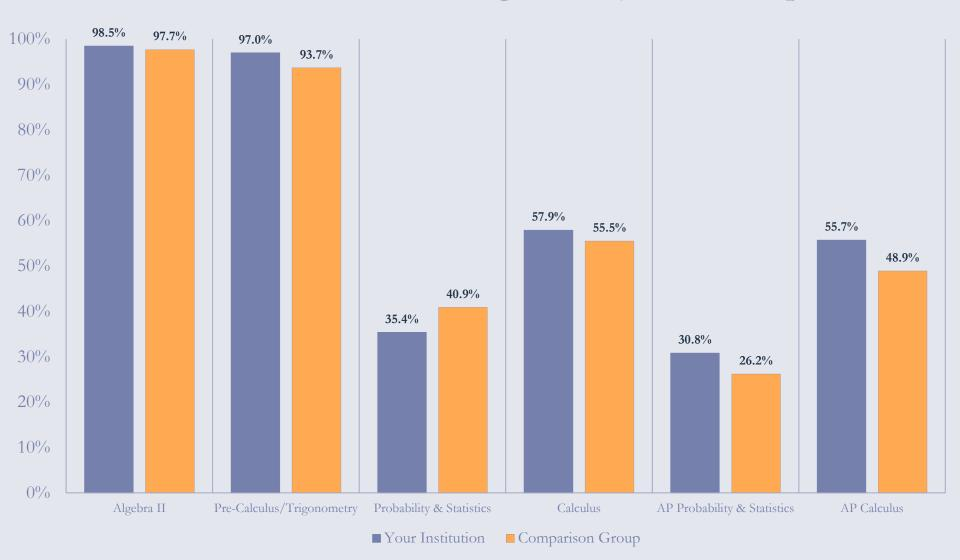




Understanding students' established behaviors in high school helps foster skills, knowledge and abilities in the curriculum and co-curriculum.

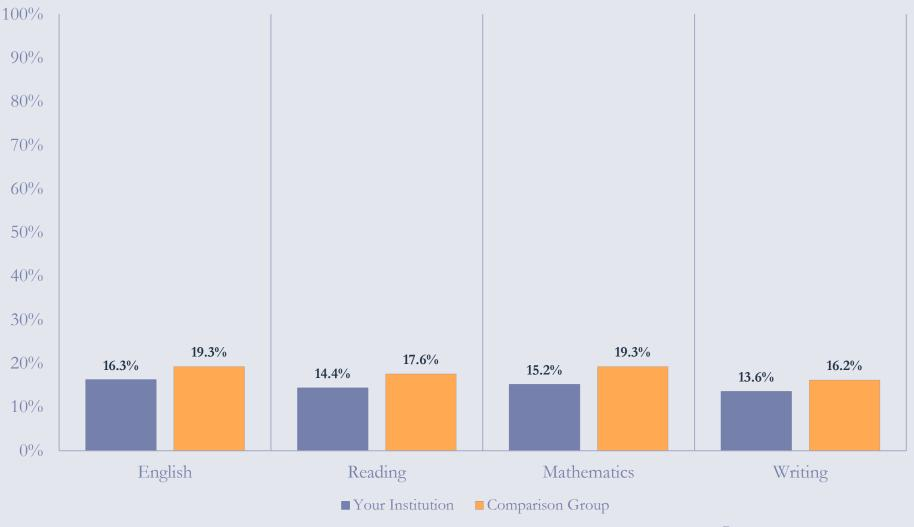


Please mark which of the following courses you have completed?





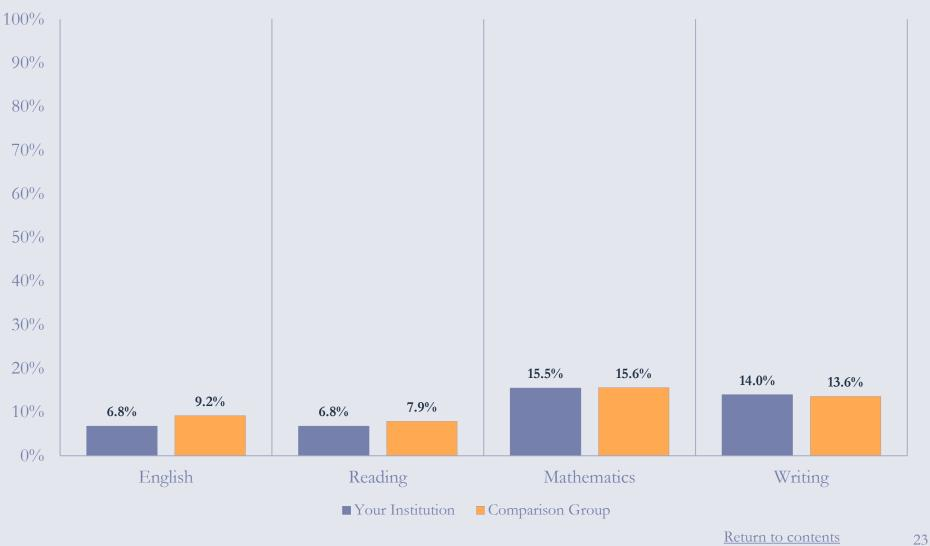
Have you <u>had</u> any remedial work in any of the following subjects?



Return to contents



Do you feel you *will need* any remedial work in any of the following subjects?





Habits of Mind

Habits of Mind is a unified measure of the behaviors and traits associated with academic success. These learning behaviors are seen as the foundation for lifelong learning.



Construct Items

- Support your opinion with logical argument
- Seek solutions to problems and explain them to others
- Seek alternative solutions to a problem
- Evaluate the quality or reliability of information you received
- Ask questions in class
- Take a risk because you felt you had more to gain
- Seek feedback on academic work
- Explore topics on your own, even though it was not required for a class
- Accept mistakes as part of the learning process
- Revise your papers to improve your writing
- Look up scientific research articles and resources



Pluralistic Orientation

Pluralistic Orientation measures skills and dispositions appropriate for living and working in a diverse society.



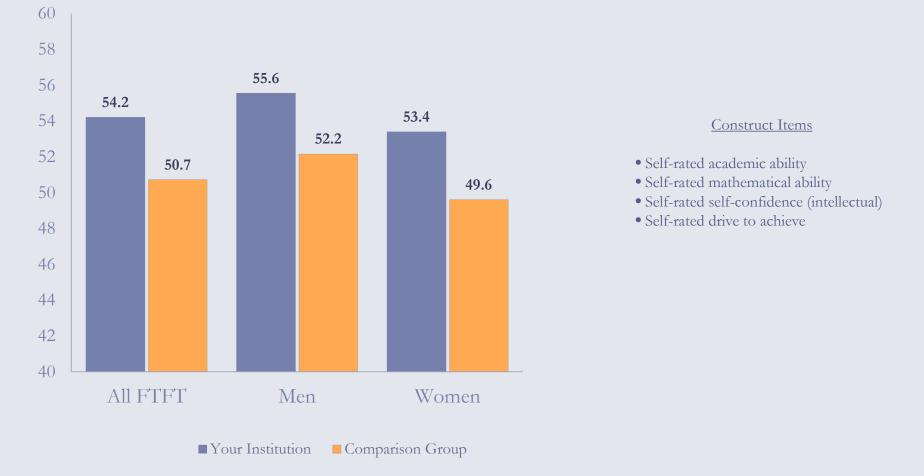
Construct Items

- Tolerance of others with different beliefs
- Ability to work cooperatively with diverse people
- Ability to discuss and negotiate controversial issues
- Openness to having my views challenged
- Ability to see the world from someone else's perspective



Academic Self-Concept

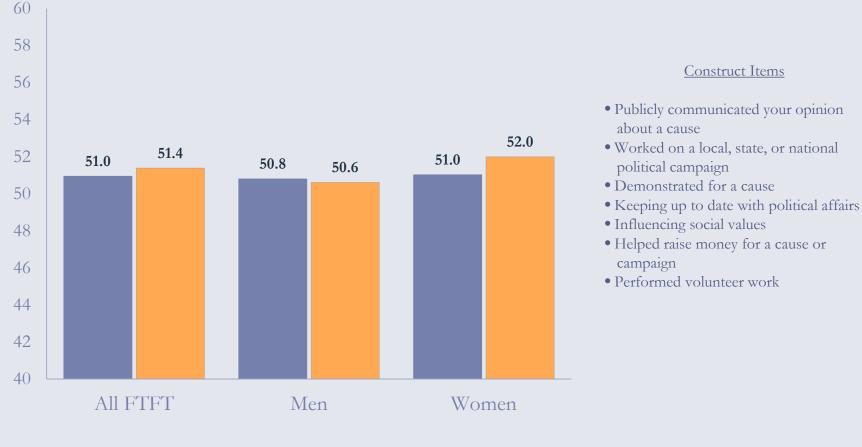
Self-awareness and confidence in academic environments help students learn by encouraging their intellectual inquiry. *Academic Self-Concept* is a unified measure of students' beliefs about their abilities and confidence in academic environments.





Civic Engagement

Engaged citizens are a critical element in the functioning of our democratic society. *Civic Engagement* measures the extent to which students are motivated and involved in civic, electoral and political activities.

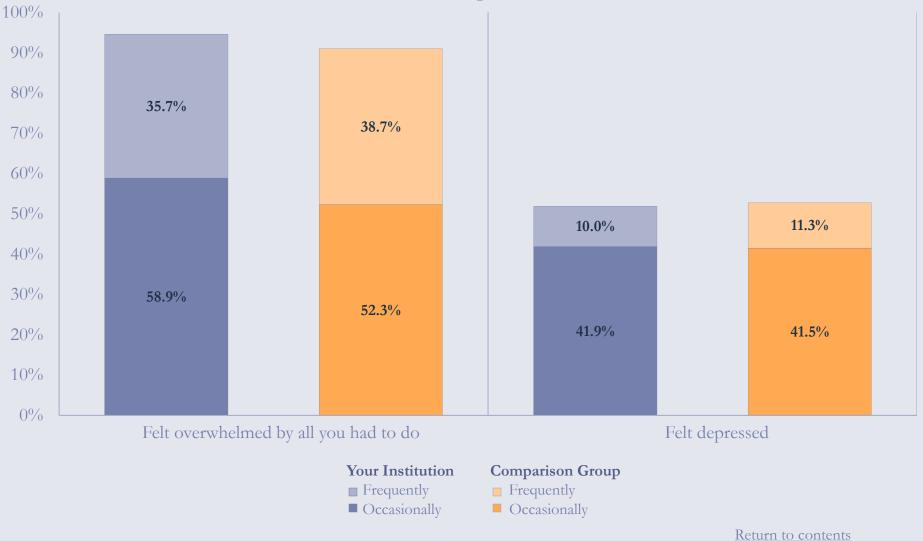


Vour Institution Comparison Group



Health and Wellness

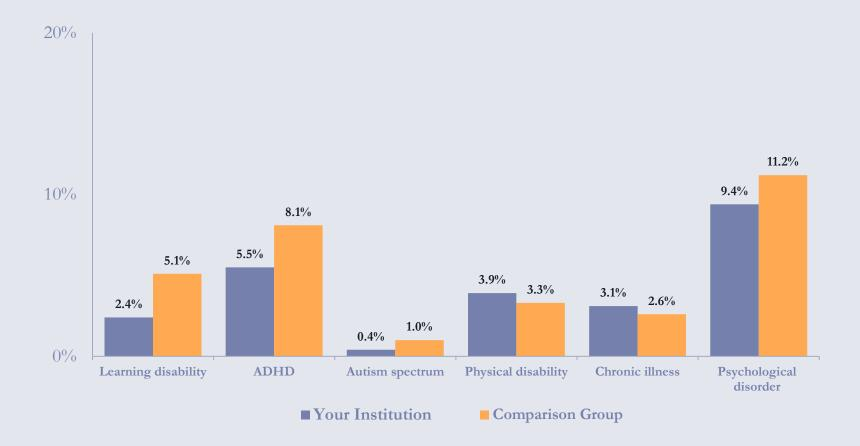
Students' physical and emotional well-being can affect many important aspects of the student experience including academic performance and persistence. These items gauge student behaviors, attitudes and experiences related to health and wellness.



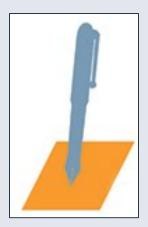


Health and Wellness

Do you have any of the following disabilities or medical conditions?







These items illustrate students' views of their academic skills and abilities.

Return to contents

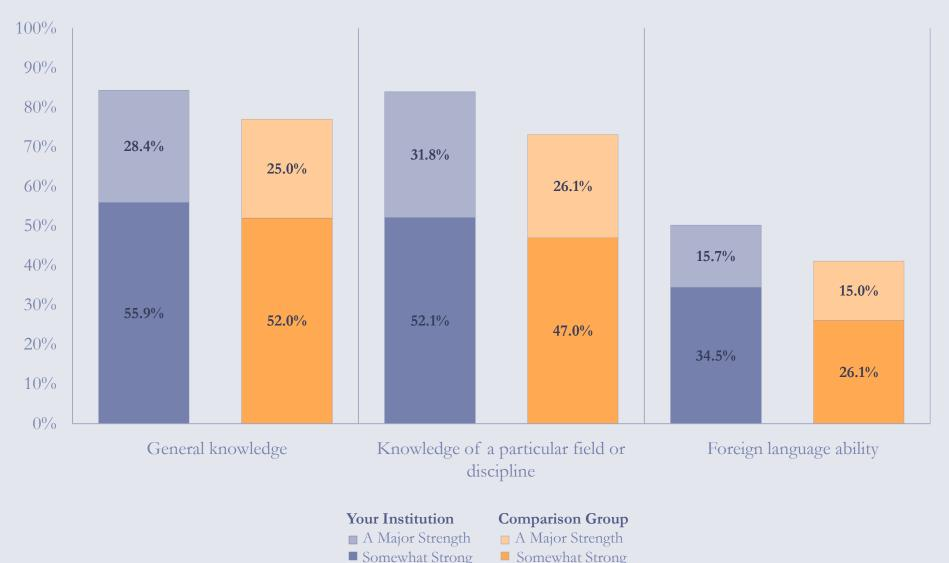


At this institution, which course placement tests have you taken in the following subject areas:





Think about your current abilities and tell us how strong or weak you believe you are in each of the following areas:





Think about your current abilities and tell us how strong or weak you believe you are in each of the following areas:



A Major StrengthSomewhat Strong

Return to contents



Think about your current abilities and tell us how strong or weak you believe you are in each of the following areas:





Think about your current abilities and tell us how strong or weak you believe you are in each of the following areas:



Knowledge of people from different races/cultures

Interpersonal skills

Your InstitutionA Major StrengthSomewhat Strong

Comparison Group

A Major StrengthSomewhat Strong

Return to contents





Expectations for College: Major and Career

Understanding students' intended majors and career aspirations helps them plot an intentional and meaningful course of study.



Expectations: Major

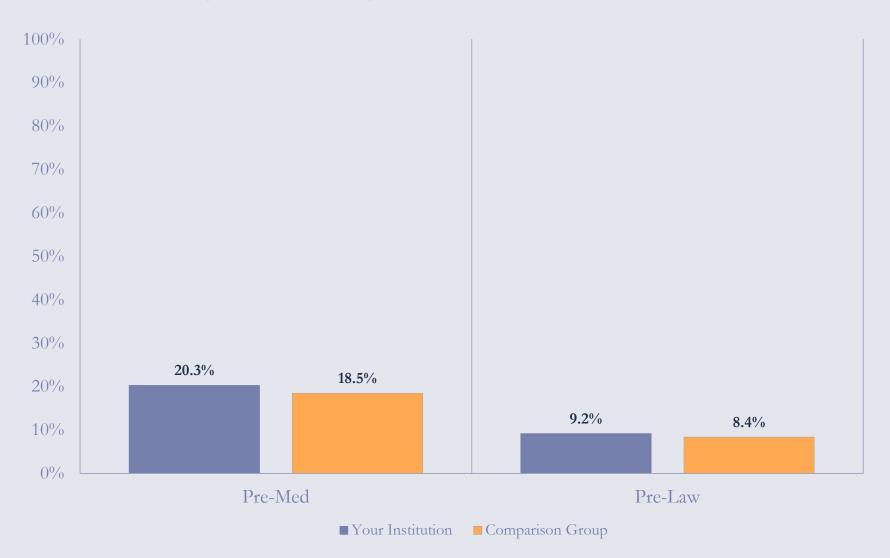
Please indicate your intended major.

	Your	Comp		Your	Comp
	<u>Inst</u>	<u>Group</u>		Inst	<u>Group</u>
Agriculture	0.0%	0.1%	Fine Arts	0.4%	4.5%
Biological & Life Sciences	17.4%	17.1%	Mathematics or Computer Science	6.8%	4.9%
Business	30.7%	9.2%	Physical Science	3.0%	4.9%
Education	0.4%	1.9%	Social Science	11.4%	12.9%
Engineering	1.1%	3.3%	Justice and Security	0.0%	0.2%
English	2.3%	3.4%	Library Science	0.0%	0.0%
Health Professions	3.8%	5.4%	Other Non-technical	1.1%	1.2%
History or Political Science	7.6%	8.2%	Undecided	10.6%	17.1%
Arts & Humanities	3.4%	5.7%			



Expectations: Major

Do you consider yourself Pre-Med or Pre-Law?





Expectations: Career

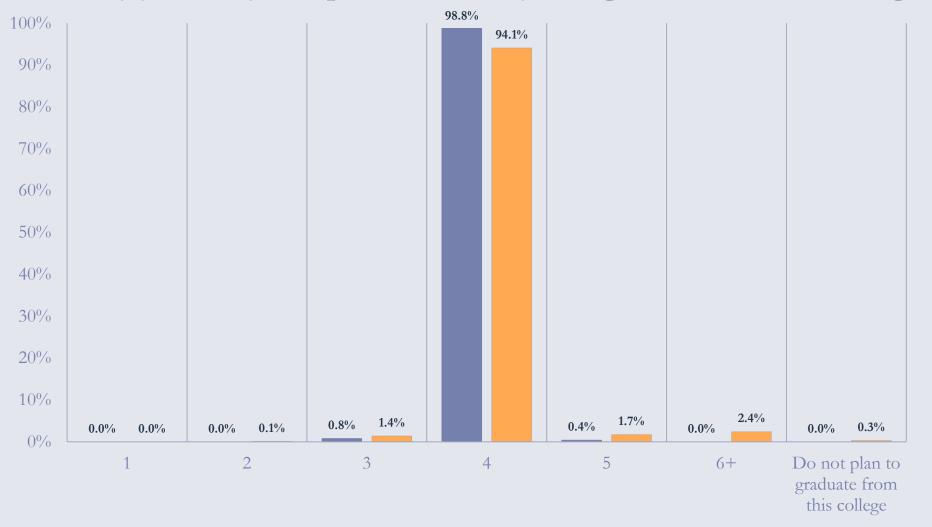
Please indicate your intended career.

	Your <u>Inst</u>	Comp <u>Group</u>		Your <u>Inst</u>	Comp <u>Group</u>
Agriculture/Natural Resources	0.4%	1.6%	Health Professional	1.9%	5.8%
Artist	4.2%	10.2%	Homemaker/Stay-at-Home Parent	0.0%	0.8%
Business	31.8%	11.7%	Information Technology Professional	3.4%	2.0%
Business (Admin Assistant)	0.8%	0.2%	Lawyer	4.5%	4.7%
Clergy	0.0%	1.0%	Military	1.1%	0.7%
College Faculty	0.8%	1.3%	Nurse	0.0%	0.2%
Communications	1.5%	1.6%	Research Scientist	5.7%	6.5%
Doctor (MD or DDS)	15.2%	11.0%	Service Industry	0.0%	0.4%
Education	0.8%	4.4%	Skilled worker	0.0%	0.1%
(elementary/secondary) Engineer	0.4%	2.6%	Social/Non-Profit Services	1.1%	0.9%
Government	3.0%	3.5%	Other	3.8%	8.8%



Expectations: Time to Degree

How many years do you expect it will take you to graduate from this college?



■ Your Institution ■ Comparison Group



Expectations: Degree Aspirations

What is the highest academic degree that you intend to attain?



■ Your Institution ■ Comparison Group





Understanding students' expectations helps provide opportunities for students to grow intellectually, interpersonally and affectively.



What is your best guess as to the chances that you will:





What is your best guess as to the chances that you will:



Very Good Chance

Some Chance

Comparison Group

Very Good Chance
Some Chance



What is your best guess as to the chances that you will:

